CS 61A Spring 2021

Structure and Interpretation of Computer Programs

PRACTICE FINAL SOLUTIONS

INSTRUCTIONS

This is your exam. Complete it either at exam.cs61a.org or, if that doesn't work, by emailing course staff with your solutions before the exam deadline.

This exam is intended for the student with email address <EMAILADDRESS>. If this is not your email address, notify course staff immediately, as each exam is different. Do not distribute this exam PDF even after the exam ends, as some students may be taking the exam in a different time zone.

some students may be taking the exam in a different time zone.
For questions with circular bubbles, you should select exactly one choice.
○ You must choose either this option
Or this one, but not both!
For questions with square checkboxes , you may select <i>multiple</i> choices.
☐ You could select this choice.
☐ You could select this one too!
You may start your exam now. Your exam is due at <deadline> Pacific Time. Go to the next page to begin.</deadline>

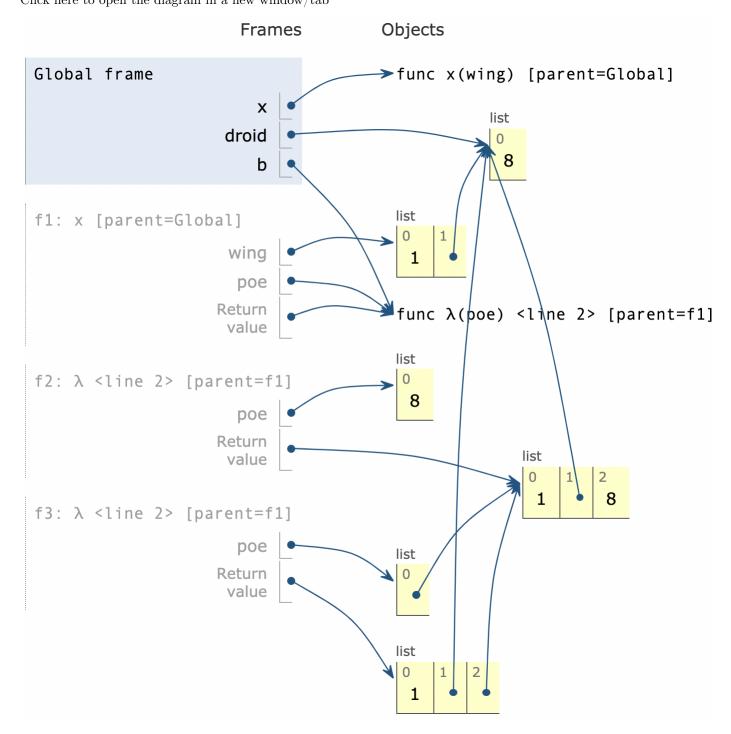
Preliminaries

You can complete and submit these questions before the exam starts.			
(a)	What is your full name?		
(b)	What is your student ID number?		

1. (6.0 points) The Droids You're Looking For

Fill in each blank in the code example below so that executing it would generate the following environment diagram on tutor.cs61a.org.

RESTRICTIONS. You must use all of the blanks. Each blank can only include one statement or expression. Click here to open the diagram in a new window/tab



def x(wing):

poe = lambda poe: _____

	# (a)
	wing.append() # (b)
	return # (c)
droi	d = [8]
b =	x([1])
(d)
(a)	(1.0 pt) Which of these could fill in blank (a)? Check all that apply.
	wing + poe
	☐ wing.extend(poe)
	☐ wing.append(poe)
	☐ list(wing).extend(poe)
	☐ list(wing).append(poe)
(b)	(1.0 pt) Fill in blank (b).
	droid
(c)	(1.0 pt) Which of these could fill in blank (c)?
	opoe poe
	O poe(droid)
	O poe(wing)
	O poe(b)
(d)	(3.0 pt) Fill in blank (d).
	b([b([8])])

2. (8.0 points) It's Raining Stones!

Definition: A hailstone sequence begins with a positive integer n. If n is even, divide it by 2. If n is odd, triple it and add 1. Repeat until 1 is reached. For example, the hailstone sequence starting at 10 is 10, 5, 16, 8, 4, 2, 1. Assume that all hailstone sequences are finite.

(a) Implement hailstone, which takes a positive integer n and a one-argument function g. It calls g on each element of the hailstone sequence starting at n and returns the length of the sequence.

```
def hailstone(n, g):
    """Call g on each element of the hailstone sequence starting
    at n and return its length.
    >>> a = hailstone(10, print)
    10
    5
    16
    8
    4
    2
    1
    >>> a
    7
    >>> s = []
    >>> hailstone(10, s.append)
    7
    >>> s
    [10, 5, 16, 8, 4, 2, 1]
def up(n, f):
    return 1 + f(3 * n + 1)
def down(n, f):
    return 1 + f(n // 2)
```

i. Here is a skeleton of a correct solution:

```
def hailstone(n, g):
    if n == 1:
        h = _____
elif _____:
    h = up
else:
    h = down
_____
return _____(n, ____)
```

We highly encourage you to follow the skeleton. You may diverge from the skeleton if your approach is correct and passes the doctests, but a non-working solution that doesn't follow the skeleton will not receive partial credit.

```
\begin{array}{l} def\ hailstone(n,\,g)\colon if\ n==1\colon h=lambda\ n,\ f\colon 1\ elif\ n\ \%\ 2==1\colon h=up\\ else\colon h=down\ g(n)\ return\ h(n,\,lambda\ n\colon hailstone(n,\,g)) \end{array}
```

3. (8.0 points) Compression

True

(a) **Definition:** A compression is when two adjacent elements in the list are either added or subtracted from each other to form one single new element.

For example, for the list [1,2,1] the first compression could result in either: [3, 1] (addition) or [-1, 1] (subtraction)

Write a function compress that takes in two lists of positive integers, lst1 and lst2, and determines if lst1 can be compressed into lst2.

```
def compress(lst1, lst2):
    """Takes in two lists of positive integers, 1st1 and 1st2, and returns True
   if 1st1 can be compressed into 1st2, and False otherwise
   >>>> compress([1,1,1], [3])
   True
   >>>> compress([1,1,1], [2])
   False
   >>>> compress([1,1,1], [1])
   True
   >>>> compress([1,2,3], [1,5])
   >>>> compress([1,2,3], [2])
   True
   >>>> compress([], [1,2,3])
   >>>> compress([1,2,3], [])
   False
   >>>> compress([], [])
   True
   >>>> compress([1,4,2,8,3,9,4], [31])
   True
   >>>> compress([1,4,2,8,3,9,4], [3,5,5])
```

i. Here is a skeleton of a correct solution:

```
def compress(1st1, 1st2):
    if ____ == ___:
        return ____:
    elif ____ or __:
        return ____:
    compress_add = ____;
    compress_sub = ____;
    compress_eq = ____ and ____;
    return ____.
```

We highly encourage you to follow the skeleton. You may diverge from the skeleton if your approach is correct and passes the doctests, but a non-working solution that doesn't follow the skeleton will not receive partial credit.

```
 \begin{array}{l} \operatorname{def \ compress(lst1, lst2): \ if \ lst1 == lst2: \ return \ True \ elif \ len(lst1) <= 1 \ or \ len(lst2) == 0: \ return \ False \ compress\_add = compress([lst1[0] + lst1[1]] \\ + \ lst1[2:], \ lst2) \ compress\_sub = compress([lst1[0] - lst1[1]] + lst1[2:], \ lst2) \\ compress\_eq = compress([lst1[1:], lst2[1:]) \ and \ lst1[0] == lst2[0] \ return \ compress\_eq \ or \ compress\_add \ or \ compress\_sub \\ \end{array}
```

4. (21.0 points) College Party

In a US presidential election, each state has a number of electors.

Definition: For some collection of states s, a win by at least k is a (possibly empty) subset w of s such that the total number of electors for the states in w is at least k more than the total number of electors for the states not in w but in s.

For example, in the battleground states below, Arizona (AZ), Pennsylvania (PA), and Michigan (MI) have a total of 11 + 20 + 16 = 47 electors. The remaining states have a total of 6 + 16 + 10 = 32 electors. So, the subset <AZ PA MI> is a win by 47 - 32 = 15.

(a) (8.0 points)

Implement wins, a generator function that takes a list of State instances states and an integer k. For every possible win by at least k among the states, it yields a linked list containing strings of the two-letter codes for the states in that win.

Any order of the wins and any order of the states within a win is acceptable.

A linked list is a Link instance or Link.empty. The Link class appears on the Midterm 2 Study Guide.

```
def wins(states, k):
```

"""Yield each linked list of two-letter state codes that describes a win by at least k.

```
>>> print_all(wins(battleground, 50))
<AZ PA NV GA WI MI>
<AZ PA NV GA MI>
<AZ PA GA WI MI>
<PA NV GA WI MI>
>>> print_all(wins(battleground, 75))
<AZ PA NV GA WI MI>
"""

if _____:
    # (a)
    yield Link.empty

if states:
    first = states[0].electors
```

	for win in wins(states[1:],): # (b)
	yield Link(, win)
	# (c)
	<pre>yield from wins(states[1:],) # (d)</pre>
i.	(2.0 pt) Which of these could fill in blank (a)?
	$\bigcirc k >= 0$
	○ k <= 0
	○ k == 0
	O not states
	\bigcirc k >= 0 and not states
	<pre>k <= 0 and not states</pre>
	\bigcirc k == 0 and not states
ii.	(2.0 pt) Which of these could fill in blank (b)?
	k - first
	O k + first
	○ k
	○ -k
	○ 0
	○ first
	<pre> min(k, first)</pre>
	<pre>max(k, first)</pre>
iii.	(2.0 pt) Fill in blank (c).
	states[0].code
iv.	(2.0 pt) Which of these could fill in blank (d)?
	O k - first
	k + first
	○ k
	○ -k
	O 0
	O first
	<pre> min(k, first) </pre>
	<pre> max(k, first)</pre>

all

(b) (7.0 points)

Implement $must_win$, which takes a list of State instances states and an integer k. It returns a list of two-letter state codes (strings) for all states that appear in every $win\ by\ at\ least\ k$ among the states. Assume wins is implemented correctly.

```
def must_win(states, k):
    """List all states that must be won in every scenario that wins by k.
    >>> must_win(battleground, 50)
    ['PA', 'GA', 'MI']
    >>> must_win(battleground, 75)
    ['AZ', 'PA', 'NV', 'GA', 'WI', 'MI']
    def contains(s, x):
        """Return whether x is a value in linked list s."""
        return (_____) and (_____)
# (a) (b)
    return [_____ for s in states if ____([____ for w in wins(states, k)])] # (c) (d) (e)
 i. (1.0 pt) Which of these could fill in blank (a)?
   Os is Link.empty
    s is not Link.empty
   \bigcirc x in s
   O x not in s
   0 x == s.first
   O x != s.first
ii. (2.0 pt) Fill in blank (b).
      s.first == x \text{ or contains}(s.rest, x)
iii. (1.0 pt) Fill in blank (c).
      s.code
iv. (1.0 pt) Fill in blank (d) with a single function name.
```

v. (2.0 pt) Fill in blank (e).

contains(w, s.code)

(c) (6.0 points)

Definition. A win by at least k is *minimal* if every state in it is necessary to win by at least k.

The State class and battleground list are repeated here for convenience. Assume that only this code has been executed. You may not call wins or must_win.

Implement is_minimal, which takes a non-empty list of strings state_codes in which every element is the code for some State instance, as well as an integer k. It returns whether the states named in state_codes form a minimal win by k among all State instances that have ever been constructed.

```
def is_minimal(state_codes, k):
    """Return whether a non-empty list of state_codes describes a minimal win by
   at least k.
   >>> is_minimal(['AZ', 'NV', 'GA', 'WI'], 0) # Every state is necessary
   >>> is_minimal(['AZ', 'GA', 'WI'], 0)
                                          # Not a win
   False
   >>> is_minimal(['AZ', 'NV', 'PA', 'WI'], 0) # NV is not necessary
   >>> is_minimal(['AZ', 'PA', 'WI'], 0) # Every state is necessary
   True
   assert state_codes, 'state_codes must not be empty'
   votes_in_favor = _____
   total_possible_votes = sum(_____)
   def win_margin(n):
        "Margin of victory if n votes are in favor and the rest are against."
       return n - (total_possible_votes - n)
   if win_margin(sum(votes_in_favor)) < k:</pre>
       return False # Not a win
   in_favor_no_smallest = _____
   return win_margin(in_favor_no_smallest) < k
```

i. (2.0 pt) Fill in blank (a). You may not write battleground in your response.

```
[State.electors[s] for s in state_codes]
```

ii. (2.0 pt) Fill in blank (b). You may not write battleground in your response.

```
State.electors.values()
```

iii. (2.0 pt) Which of these could fill in blank (c). Check all that apply.

Hint: Two states may have the same number of electors.

sum(votes_in_favor) - min(votes_in_favor)

sum(votes_in_favor - min(votes_in_favor))

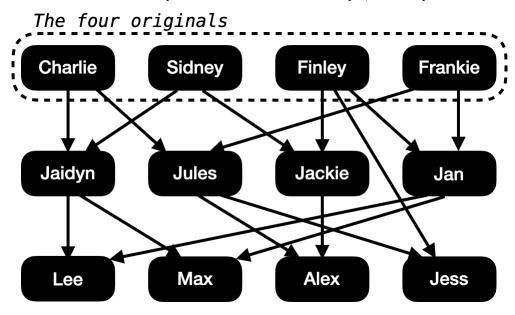
sum(votes_in_favor - [min(votes_in_favor)])

sum(votes_in_favor.remove(min(votes_in_favor)))

☐ sum([v for v in votes_in_favor if v > min(votes_in_favor)])

5. (17.0 points) Last Lecture AMA

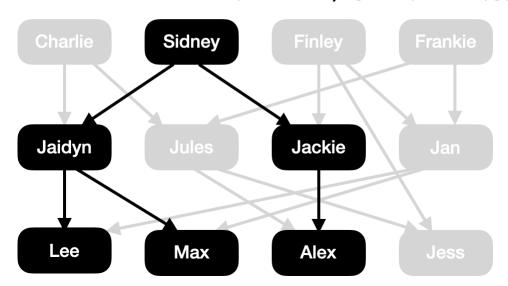
Llambda the llama breeder had four *original* llamas, but now has 12. An arrow from one llama to another indicates that the first is a parent of the second. For example, Jackie's parents are Sidney and Finley.



All llamas except the originals have 2 parents, and each has a unique name.

Definition. An *offspring tree* is a Tree instance with string labels in which each node represents a llama and the branches of a node represent its (biological) children.

Sidney's offspring tree:



The Tree class appears on the Midterm 2 Study Guide.

Assume originals is a list of offspring trees for the original four.

originals = [Tree('Charlie', ...), Tree('Sidney', ...),

```
Tree('Finley', ...), Tree('Frankie', ...)]
```

(a) (7.0 points)

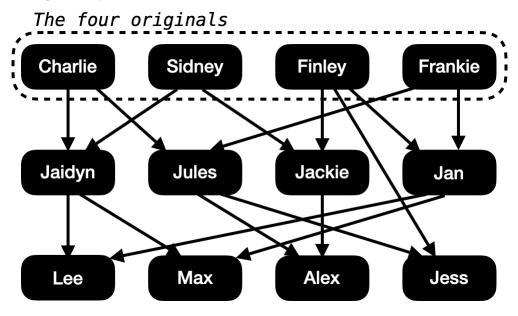
Implement related, which takes two strings a and b that are names, as well as a list of offspring_trees for the originals. It returns whether a and b are related. That is, they either share a common ancestor or one is an ancestor of the other.

```
def related(a, b, offspring_trees):
    """Return whether the llamas named a and b are related.
   >>> related('Charlie', 'Max', originals)
                                              # Grandparent
   True
   >>> related('Jules', 'Jackie', originals) # Not related, even though they have child
   False
   >>> related('Max', 'Jules', originals)
                                               # Both descend from Charlie and Frankie
                                               # Both descend from Charlie and Finley
   >>> related('Max', 'Jess', originals)
    11 11 11
    def family(t):
        """Return a list of the names of all llamas in Tree t."""
        result = _____
                    (a)
        for b in t.branches:
           result.____(___)
# (b) (c)
        return result
    for s in _____:
                (d)
        #
        if a in s and b in s:
            return True
   return False
 i. (1.0 pt) Which of these could fill in blank (a)?
   \bigcirc []
   ( [t]
   [t.label]
    list(t.branches)
   (b.label for b in t.branches)
```

ii.	(1.0 pt) Which of these could fill in blank (b)?
	<pre>append</pre>
	<pre>extend</pre>
	Орор
	○ remove
	\bigcirc insert
iii.	(2.0 pt) Fill in blank (c).
	family(b)
iv.	(2.0 pt) Fill in blank (d).
	map(family, offspring_trees)
v .	(1.0 pt) What is the order of growth of family(t) in terms of the number of nodes n in Tree t?
	\bigcirc (1) - constant
	$\bigcirc \ (\log_2 n)$ - logarithmic
	\bullet (n) - linear
	$\bigcirc (n^2)$ - quadratic
	\bigcirc (2^n) - exponential
	○ None of These

(b) (8.0 points)

This figure is repeated for convenience:



Implement parents, which takes two strings a and b that are names of llamas, as well as a list of offspring_trees for the originals. It returns whether a and b are both parents of the same child.

```
def parents(a, b, offspring_trees):
    """Return whether a and b are both parents of the same child.
   >>> parents('Jules', 'Jackie', originals) # Parents of Alex
   True
   >>> parents('Jules', 'Finley', originals) # Parents of Jess
   True
   >>> parents('Jules', 'Jaidyn', originals)
   False
   >>> parents('Jules', 'Sidney', originals)
   False
    11 11 11
    storage = {}
   def traverse(t):
        for b in _____:
                   (a)
            #
            if ____:
                # (b)
                storage[b.label] = []
            storage[b.label].__
            # (d)
```

	for t in: # (e)
	traverse(t)
	return([a in s and b in s for s in storage]) # (f) (g)
i.	(1.0 pt) Which of these could fill in blank (a)?
	• t.branches
	O b.branches
	<pre> branches(t)</pre>
	<pre> branches(b)</pre>
ii.	(1.0 pt) Fill in blank (b).
	b.label not in storage
iii.	(2.0 pt) Fill in blank (c).
	$\operatorname{append}(\operatorname{t.label})$
iv.	(1.0 pt) Fill in blank (d).
	m traverse(b)
v.	(1.0 pt) Which of these could fill in blank (e)?
	<pre>offspring_trees</pre>
	<pre>map(traverse, offspring_trees)</pre>
	<pre> map(list, offspring_trees)</pre>
	<pre> filter(traverse, offspring_trees)</pre>
	<pre>filter(list, offspring_trees)</pre>
vi.	(1.0 pt) Fill in blank (f) with a single function name.
	any

vii.	(1.0 pt) Which of these could fill in blank (g)?
	<pre>values()</pre>
	○ keys()
	○ items()
	○ copy()

6.	(10.0)	points	SchemeQL

(a)	(4.0)	points)

Implement the procedure cons that	behaves just like the built-in	${\tt cons}$ when called	on a value \mathbf{x} and a
(possibly empty) list s. You may no	write cons in your solution.		

(define (cons x s) (______); (a) (b) (c)

- i. (1.0 pt) Which of these could fill in blank (a)?
 - \bigcirc list
 - append
 - \bigcirc if
 - \bigcirc map
 - \bigcirc lambda
- ii. (2.0 pt) Fill in blank (b).

(list x)

- iii. (1.0 pt) Which of these could fill in blank (c)? Check all that apply.
 - s
 - ☐ (cdr s)
 - ☐ (car s)
 - ☐ (list s)

(b) (6.0 points)

The join procedure takes two lists of lists s and t. It returns a list of lists that has one element for each possible pairing of an element of s with an element of t. Each element of the result is a list that has all the elements of a list from s followed by all the elements of a list from t.

For example:

```
scm> (define instructors '(
        (john 61a)
        (hany 61a)
        (josh 61b)))
instructors
scm> (define grades '(
        (a b)
        (c d)))
grades
scm> (join instructors grades)
((john 61a a b) (john 61a c d) (hany 61a a b) (hany 61a c d) (josh 61b a b) (josh 61b c d))
Implement join.
(define (join s t)
  (if (null? s) nil
     (_____(a) (b) (c) (d) (e)
            (join _____ t))));
```

i. (1.0 pt) Fill in blank (a) with a single procedure name or symbol.

```
append
```

ii. (1.0 pt) Fill in blank (b) with a single procedure name or symbol.

```
map
```

iii. (1.0 pt) Fill in blank (c) with a single procedure name or symbol.

```
append
```

iv. (1.0 pt) Fill in blank (d).

```
(car s)
```

\mathbf{v} .	(1.0 pt) Which of these could fill in blank (e)?
	○ s
	○ t
	• v
vi.	(1.0 pt) Fill in blank (f).
	(cdr s)

7. (2.0 points) Don't Be Late For Class!

All of the EECS class description pages list the days and times for the class in a particular format. For example:

```
MoWe 10:00AM - 10:59AM
```

Write a regular expression that matches that date/time format and *does* not match similar formats. Consult the doctests for examples of what your regular expression should and should not match. All possible combinations of days should be matched.

Remember that you can use regexr.com to try out regular expressions and use code.cs61a.org to run the doctests.

Note below that the second and third blanks will be filled by the same expression (b).

```
import re
```

```
def find_time(class_descrip):
   >>> find_time("(Fall 2021): MoWe 10:00AM - 10:59AM, Online - Hug")
    'MoWe 10:00AM - 10:59AM'
   >>> find_time("(Fall 2021): MoWeFr 10:00AM - 10:59AM, Lewis 100 - Nicholas Weaver")
    'MoWeFr 10:00AM - 10:59AM'
   >>> find_time("(Spring 2021): TuTh 12:30PM - 1:59PM, Online - Rao, Parekh")
    'TuTh 12:30PM - 1:59PM'
   >>> find_time("The class that never happens! TuTh 26:62PM - 1:62PM, The QuantumVerse")
   >>> find_time("Meet me on the glade from 2:00PM - 2:59PM today for a mochi muffin!")
   >>> find_time("My calendar is free TuTh 11-12 PM, how about yours?")
   >>> find_time("I wanna find a class for Fall 2021 that's @ Tuesday 9:00, seen any?")
   match = re.search(r"______, class_descrip)
   #
                                     (b)
                          (a)
                                                 (b)
   return match and match.group(0)
```

Here are the test cases in one block for your convenience:

```
(Fall 2021): MoWe 10:00AM - 10:59AM, Online - Hug (Fall 2021): MoWeFr 10:00AM - 10:59AM, Lewis 100 - Nicholas Weaver (Spring 2021): TuTh 12:30PM - 1:59PM, Online - Rao, Parekh The class that never happens! TuTh 26:62PM - 1:62PM, The QuantumVerse Meet me on the glade from 2:00PM - 2:59PM today for a mochi muffin! My calendar is free TuTh 11-12 PM, how about yours? I wanna find a class for Fall 2021 that's @ Tuesday 9:00, seen any?
```

(a) (1.0 pt) Fill in blank (a)

```
((\mathrm{Mo}|\mathrm{Tu}|\mathrm{We}|\mathrm{Th}|\mathrm{Fr})+)
```

(b) (1.0 pt) Fill in blank (b)

```
((2[0\text{-}3])|(1?\backslash \mathrm{d})){:}[0\text{-}5]\backslash \mathrm{d}(\mathrm{AM}|\mathrm{PM})
```

8. (3.0 points) Comprehension is Everything

expression: IDENTIFIER operation*

O ?comp: "[" expression "for" IDENTIFIER "in" IDENTIFIER "]"

The following EBNF grammar can describe a subset of Python list comprehensions, but cannot yet describe all of them.

Remember that you can use code.cs61a.org to try out the grammar and parse expressions with it.

```
start: comp
?comp: "[" expression "for" IDENTIFIER "in" IDENTIFIER "]"
expression: IDENTIFIER operation*
operation: OPERATOR NUMBER
IDENTIFIER: /[a-zA-Z]+/
OPERATOR: "*" | "/" | "+" | "-"
%import common.NUMBER
%ignore /\s+/
(a) (1.0 pt) Select all of the non-terminal symbols in the grammar:
    comp
    expression
    operation
    □ NUMBER
    ☐ IDENTIFIER
    ☐ OPERATOR
(b) (1.0 pt) Which of the following comprehensions would be successfully parsed by the grammar?
    [x * 2 \text{ for } x \text{ in list }]
    [ x for x in list ]
    \square [ x ** 2 for x in list ]
    \square [x + 2 for x in list if x == 1]
    \square [ x * y for x in list for y in list2 ]
    \square [x - 2 for x in my_list]
    \square [ x - y for (x,y) in tuples ]
(c) (1.0 pt) Which line would we need to modify to add support for a % operator, like in the expression [ n
    % 2 for n in numbers ]?
    OPERATOR: "*" | "/" | "+" | "-"
    ○ IDENTIFIER: /[a-zA-z]+/
    Operation: OPERATOR NUMBER
```

No more questions.